

iWOW Technology

Non-rated

Share price (S\$) 0.188

Target price (S\$)
Up / downside (%) -

Company Profile

iWOW Technology is a one-stop end-to-end wireless IoT technology provider specialising in offering vertically integrated solutions and a telecommunications infrastructure solutions provider. iWOW uses open and proprietary wireless communication technologies customized Internet-ofcreate solutions Things (IoT) consumers which connect devices and sensors to cloud application servers for a variety of applications.

Ticker	iWOW SP
Market cap (S\$m)	49.5
3M ADV (S\$'000)	0.8
Free float (m shares)	73.6
Total shares outstanding (m)	263.2
52W High / Low (S\$)	0.24 / 0.18

Top shareholders	(%
Kau Wee Lee	46

Price performance (%)

1M	3M	12M
(6.0)	(5.5)	(6.0)



Analyst (s) Ethan Aw +6241 6626 ethan.aw@evolvecapitalasia.com

Silver Lining in the Silver Generation

Investment Highlights

- Has managed to transition away from Tracetogether as its key source of revenue. In Jan 2023, iWOW acquired Roots Communications at a 6x forward P/E multiple for an estimated consideration of S\$10m. Roots focuses on the deployment and maintenance of telecommunication network infrastructure as well as in-building wireless connectivity solutions. This allowed iWOW to transition away from relying on Tracetogether as its key source of revenue during COVID. As of 1H25, its key revenue drivers are its Wireless Engineering Solutions (WES) and Datacomm and Enterprise Solutions (DES) segments, both of which are under Roots.
- Recurring revenue has been growing despite the small base. Management has mentioned that growing its recurring revenue base is one of its priorities, which would allow for greater near-term revenue visibility. While there isn't a specific breakdown given by the firm, much of it comes from its laaS segment which earns recurring income based on a subscription model. To a smaller degree, its WES and DES segments contribute in the form of maintenance fees post-installation. Therefore, while its recurring revenue base only accounts for 16% of FY24 revenue, it has been steadily growing at least since FY22, with FY24 recurring revenue 80% higher than that of FY22.
- Aims to expand geographical reach with its EMS and AAS offerings. Management intends to continue focusing on its Alarm Alert System solutions and has launched an enhanced version known as Buddy of Parents (BOP), earlier in Mar 2024. Per management, iWOW is currently the sole vendor of AAS in Singapore. The firm also intends to expand the geographical reach of its EMS and AAS offerings beyond Singapore.
- Balance sheet remains healthy. The firm has historically relied on minimal borrowings, having been net cash since FY21. From FY21 to 1H25, total borrowings have gradually declined, with the firm having only \$0.2m of borrowings by 1H25. Given the nature of its business, it has low capital expenditure needs and hence, its balance sheet remains healthy.

	-				
Key Financials (YE 31st Mar, S\$m)	FY21	FY22	FY23	FY24	1H25
Revenue	26.4	34.5	25.6	46.4	17.1
Gross profit	7.8	10.1	13.2	27.6	12.4
Operating profit	3.8	5.6	3.2	2.8	(0.3)
PATMI	3.7	3.9	3.6	2.8	0.1
CFO	4.6	5.7	(0.4)	(1.3)	3.0
Adj. EPS (S cents)	1.7	1.7	1.4	1.1	0.05
DPS (S cents)	1.4	0.4	0.3	0.2	-
Dividend yield (%)	7.6%	1.9%	1.5%	1.2%	-
Net gearing (%)	Net cash				
P/E (x)	13.3	12.8	13.9	17.8	n.m.
P/B (x)	8.4	6.9	2.6	2.3	2.4
ROE (%)	63%	54%	18%	13%	n.m.
ROA (%)	24%	22%	10%	7%	n.m.

Source: Evolve Capital, Bloomberg, Company

Equity Research Thursday, 12 December 2024

Company background

iWOW Technology is a one-stop end-to-end wireless IoT technology provider specialising in offering vertically integrated solutions and a telecommunications infrastructure solutions provider. iWOW uses open and proprietary wireless communication technologies to create customized Internet-of-Things (IoT) solutions for consumers which connect devices and sensors to cloud application servers for a variety of applications. Its blue-chip clientele includes various government agencies, major telecommunications providers and large corporations in Singapore. Refer to the table below for its key products and services as of FY24.

Our key products and services

Segment	Product / Solution		Description	Nature of revenue	
Smart City			Project Fees		
Solutions ("SCS")		Alarm Alert System ("AAS")	Deployment of Alarm Alert System solutions with iWOW Developed Hardware	Product Sales	
		Smart Metering	Operation & Maintenance of our Smart Metering solutions		
IoT-as-a-Service ("IaaS")		Alarm Alert System ("AAS")	Operation & Maintenance of our Alarm Alert System solutions	Recurring based on a subscription model	
	M	Electronic Monitoring System ("EMS")	Deployment and operation of our Electronic Monitoring System solutions with iWOW developed hardware		
Smart City			telecommunication network	Project Fees	
Infrastructure ("SCI")		Datacomm & Enterprise Solutions ("DES")	Deployment and Maintenance of in-building wireless connectivity solution	Recurring operations & maintenance fees	

It has five operating segments, namely:

Wireless Engineering Solutions (WES), where iWOW undertakes the installation, in-building coverage enhancement, and maintenance of major telecommunications providers' critical island-wide communication network infrastructure. This segment accounted for 51.2% and 58% of FY24 and 1H25 revenue, respectively.

Datacomm & Enterprise Solutions (DES), which includes the installation of in-building wireless infrastructure and provision of wireless connectivity solutions for property companies and building owners. **This segment accounted for 24.2% and 15.9% of FY24 and 1H25 revenue, respectively.**

IoT as a service (laaS), which primarily comprises the installation, implementation and operationalisation of its smart metering, alarm alert and electronic monitoring systems, bundled into a subscription service for its customers who pay a monthly or annual subscription fee. **This segment accounted for 12.9% and 19.9% of FY24 and 1H25 revenue, respectively.**

Trading and Others, where the firm generates revenue through trading sales and other miscellaneous products. This segment accounted for 9.2% and 4.5% of FY24 and 1H25 revenue, respectively.

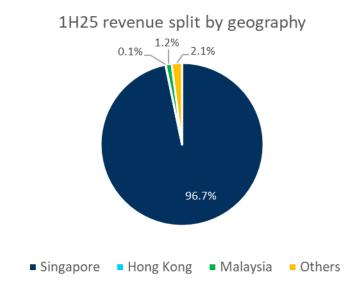
Evolve Capital Advisory

Equity Research

Thursday, 12 December 2024

Smart City Solutions (SCS), where iWOW provides customised design and conceptualisation of wireless IoT solutions as well as the manufacturing and production of the products. This segment accounted for 2.5% and 1.6% of FY24 and 1H25 revenue, respectively.

Historically, in terms of geography, its revenue has been primarily derived from Singapore.



The firm's origins can be traced back to 1999 when the CEO and Executive Director, Raymond Bo, founded the business to provide in-house product design and manufacturing services for mobile and wireless telecommunication devices to leading mobile brands and large electronics companies. Since then, the firm has transitioned from engaging in R&D design services, to the provision of hardware and its current focus area of becoming an integrated solutions provider in the IoT industry.

As of FY24, the firm is largely owned by Kau Wee Lee and her spouse Soo Wee Kee, the Chairman and Non-Executive Director of iWOW, with a combined shareholding of 46.6%. Management owns approximately 28.7% of the firm.

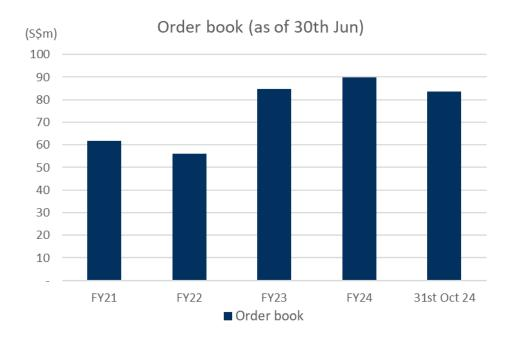
Equity Research

Thursday, 12 December 2024

Has transitioned from Tracetogether to WES and DES solutions

From 1999 to 2012, iWOW was initially focused on the consumer mobile phone market through its mobile phone original design manufacturing services as well as wireless services through its iTegno brand. From 2012 onwards, due to the volatility of the consumer mobile phone market, iWOW pivoted and expanded its IoT offerings to provide end-to-end solutions covering hardware, software, cloud services, telecommunications and operations.

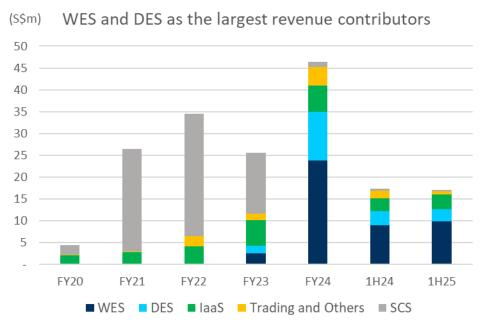
In 2020, as a result of COVID-19, iWOW secured a public tender from an undisclosed Statutory Board (likely GovTech, refer here) to design and manufacture contact tracing tokens, which were widely deployed and distributed to Singapore residents to facilitate the government's contact tracing efforts in identifying individuals who may have been exposed to COVID-19. This led to the firm's Smart City Solutions' (SCS) revenue having surged by nearly 10.5x YoY in FY21 and accounted for more than 80% of total revenue in FY21 and FY22. Post-COVID, iWOW managed to diversify its key revenue stream away from Tracetogether through its acquisition of Roots Communications in Jan 2023, which iWOW had acquired at a 6x forward P/E multiple for an estimated consideration of S\$10m. Notably, this has allowed the firm's order book to remain on an uptrend, given the contribution from Roots.



Under its WES segment, Roots focuses on the deployment and maintenance of telecommunication network infrastructure, with blue chip clientele such as Singtel and M1. A relatively recent contract (worth S\$20m) which the firm had secured in Jul 2023, was for the Singapore Sports Hub where iWOW offered 5G network deployment services. On the other hand, under its DES segment, Roots focuses on the deployment and maintenance of in-building wireless connectivity solutions, serving customers such as Capitaland as well as a number of local hospitals.







Recurring revenue has been growing despite the small base

Management has mentioned that growing its recurring revenue base is one of its priorities, which would allow for greater near-term revenue visibility. While there isn't a specific breakdown given by the firm, much of it comes from its laaS segment which earns recurring income based on a subscription model. To a smaller degree, its WES and DES segments contribute in the form of maintenance fees post-installation. For example, one of iWOW's key customers under its laaS segment is the Singapore Prison Service (SPS), which it has been serving with its Electronic Monitoring System (EMS) since 2014. EMS contributes entirely through recurring income, as iWOW charges on a per head basis per month.

Hence, while its recurring revenue base only accounts for 16% of FY24 revenue, it has been steadily growing at least since FY22, with FY24 recurring revenue 80% higher than that of FY22.



Equity Research

Thursday, 12 December 2024

Additionally, management intends to continue focusing on its AAS solutions as they've launched an enhanced version of the AAS, known as Buddy of Parents (BOP), earlier in Mar 2024. Per management, **iWOW is currently the sole vendor of AAS in Singapore.** HDB had the original version of the AAS installed in 50 public rental housing blocks with higher concentrations of seniors since 2019. Moving forward, the government intends to expand the deployment of AAS to benefit approximately 26,800 seniors living in around 170 rental blocks. This should benefit iWOW in the longer term, in our view, as the Ministry of Health projects that by 2030, around 100,000 seniors will require help with at least one daily living activity while around 83,000 seniors will live alone.



BOP Button

Designed for use in the bathroom, bedroom, living room or anywhere in a home, BOP Button can be easily installed on a wall for easy reach in times of personal emergencies. Multiple BOP Buttons can work at the same time within a home.

When the button is pressed, a voice prompt invites user to make a 10-second voice recording of the nature of emergency. BOP Response Centre will call back to determine the nature of assistance needed.

- Voice call on Singtel's 4G phone network.
- 2 years warranty.
- Compact size: Ø90 mm x 38 mm height.
- 3 years battery life.

Overall, we expect that iWOW will continue to grow its order book at an average of S\$10-20m per annum in the longer term, given its track record and on the back of sectoral tailwinds such as advancements towards 6G. Management also expects to further its reach into other geographies beyond Singapore with its proprietary EMS and AAS offerings, although this is likely to take some time.

Favourable industry outlook

Per International Data Corp (IDC), AI spending in Asia Pacific is expected to grow at a CAGR of 25.5% between 2023 to 2027 while the region's IoT investments are projected to grow at a CAGR of 11.7% over the same period, refer here. On the domestic front, according to IMDA's Singapore Digital Economy Report (SGDE) 2024, the value-added (VA) of Singapore's Digital Economy (DE) came in at S\$113.2bn in nominal terms, accounting for 17.7% of Singapore's GDP in 2023. The upward trajectory of the digital economy is expected to continue, driven by rising investments in artificial intelligence (AI) and IoT.

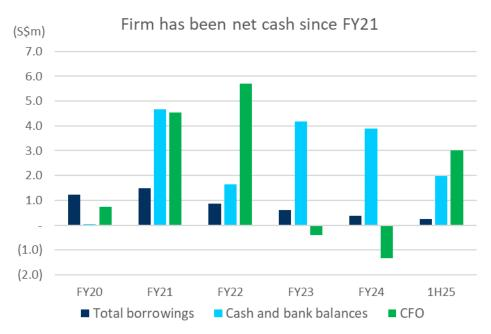
Notably, the Infocomm Development Media Authority (IMDA) had initially targeted for the three big telcos (Singtel, Starhub and M1) to achieve 95% 5G outdoor coverage by end 2025, refer here. However, the three telcos achieved this goal three years ahead of time, and the government has already begun investments in 6G through its Future Communications Research and Development Programme by the IMDA and National Research Foundation (NRF) since 2022, refer here. On the private front, Singtel and SK Telecom had recently signed a MOU in Jul 2024 to build 6G communication networks over the next two years. Hence, we expect this to benefit iWOW in the longer term upon the introduction of 6G and demand for tech refreshes kick in.

Equity Research

Thursday, 12 December 2024

Balance sheet remains healthy

The firm has historically relied on minimal borrowings, having been net cash since FY21. From FY21 to 1H25, total borrowings have gradually declined, with the firm having only \$0.2m of borrowings by 1H25. Given the nature of its business, it has low capital expenditure needs and hence, its balance sheet remains relatively healthy.



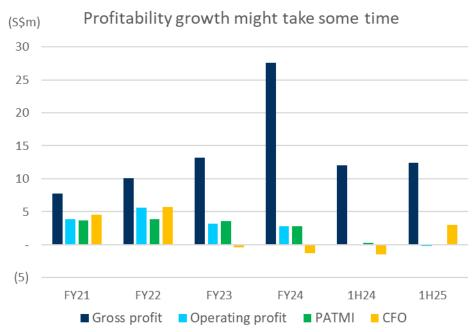
Key Risks

Profitability growth might take some time

Despite the doubling in gross profit in FY24 due to the full year contribution from Roots, operating profit and PATMI haven't exactly followed suit as a result of 2.4x and 3.2x YoY increases in employee benefits expenses and other operating expenses, respectively. This came on the back of the incorporation of employees from Roots, the expansion of iWOW's own workforce as well as higher sub-contracting expenses.

While the firm seeks to expand its geographical reach with its EMS and AAS offerings, which have higher margins and are likely to increase its recurring revenue base, it will need time to get through foreign regulatory hurdles especially since many of its projects are with governmental bodies. Hence, profitability growth might take some time to materialize.

Equity Research Thursday, 12 December 2024



Concentration risk given its niche offerings

Due to its niche offerings, iWOW is reliant on statutory boards, government agencies and blue-chip enterprises as its major customers. Hence, therein lies the concentration risk as historically, a large part of its revenue has been derived from these customers. Should iWOW not be able to renew / extend their contracts with these customers, this would significantly impact their revenue.

Key Financial Items

Income statement

YE 31st Mar, S\$m	FY21	FY22	FY23	FY24	1H25
Revenue	26.4	34.5	25.6	46.4	17.1
Gross profit	7.8	10.1	13.2	27.6	12.4
Operating profit	3.8	5.6	3.2	2.8	(0.3)
PATMI	3.7	3.9	3.6	2.8	0.1
Margins (%)					
Gross profit	29.4%	29.3%	51.5%	59.4%	72.7%
Operating profit	14.5%	16.2%	12.7%	6.0%	(1.5%)
PATMI	14.1%	11.2%	13.9%	6.0%	0.7%
Growth (%)					
Revenue	503.8%	30.7%	(26.0%)	81.5%	(63.2%)
Gross profit	217.4%	30.2%	30.2%	109.3%	(55.0%)
Operating profit	2182.1%	46.3%	(42.3%)	(13.3%)	n.m.
PATMI	16857.8%	4.1%	(8.0%)	(21.9%)	(95.6%)

Source: Evolve Capital, Company

Equity Research Thursday, 12 December 2024

Balance sheet

YE 31st Mar, S\$m	FY21	FY22	FY23	FY24	1H25
PPE	1.0	2.1	2.7	1.5	3.6
Inventories	1.0	1.6	4.2	3.9	2.0
Trade receivables	3.6	5.1	12.8	22.7	15.1
Cash and cash equivalents	4.7	4.8	9.9	6.3	6.8
Others	5.3	3.7	5.1	5.0	4.7
Total assets	15.6	17.3	34.6	39.4	32.2
Non-current liabilities					
Borrowings	0.9	0.6	0.4	0.1	-
Lease liabilities	0.1	0.2	0.3	0.1	0.8
Others	-	-	1.9	1.9	1.9
Current liabilities					
Borrowings	0.6	0.2	0.3	0.3	0.2
Lease liabilities	0.2	0.2	0.6	0.3	0.6
Trade and notes payables	4.6	1.4	2.9	7.0	3.6
Others	3.4	7.5	9.0	8.4	4.0
Total liabilities	9.7	10.1	15.2	18.1	11.1
Share capital	20.9	21.4	31.0	31.0	31.0
Treasury shares	-	-	-	(0.04)	(0.04)
Capital reserve	0.3	-	-	-	-
Foreign currency	(0.1)		(0.02)	(0.1)	0.01
translation reserve	(0.1)	-	(0.03)	(0.1)	0.01
Share-based					0.03
compensation reserve	-	-	-	-	0.03
Accumulated losses	(15.2)	(14.2)	(11.6)	(9.5)	(10.0)
Total shareholders' equity	5.9	7.2	19.4	21.3	21.0
NCI	-	-	-	-	-
Total equity	5.9	7.2	19.4	21.3	21.0

Source: Evolve Capital, Company

Cash flows

YE 31st Mar, S\$m	FY21	FY22	FY23	FY24	1H25
CFO	4.6	5.7	(0.4)	(1.3)	3.0
CFI	(0.5)	(2.0)	1.0	(0.5)	(1.5)
CFF	0.5	(3.6)	4.5	(1.7)	(1.0)
Net change in cash	4.6	0.1	5.1	(3.5)	0.4
Cash and cash equivalents	4.7	4.8	9.9	6.3	6.8

Source: Evolve Capital, Company



Evolve Capital Advisory

Equity Research

Thursday, 12 December 2024

Disclosures and Disclaimers

This report has been prepared and distributed by Evolve Capital Advisory Private Limited ("Evolve Capital") which is a holder of a capital markets services licence and an exempt financial adviser in Singapore.

This report is provided for information only and is not an offer or a solicitation to deal in securities or to enter into any legal relations, nor an advice or a recommendation with respect to such securities.

This report has been prepared for general circulation. It does not have regard to the specific investment objectives, financial situation, tax position or unique needs and constraints of any individual person or any specific group of persons and does not purport to be comprehensive or contain all necessary information which a prospective investor may require in arriving at an investment decision. Any prospective purchaser should make his own investigation of the securities, and all information provided. Advice should be sought from a financial adviser regarding suitability, taking into account the specific investment objectives, financial situation or particular needs of the person in receipt of the recommendation, before a commitment to purchase is entered into.

This report is confidential. This report may not be published, circulated, reproduced or distributed in whole or in part by any recipient of this report to any other person without the prior written consent of Evolve Capital. This report is not directed to or intended for distribution to or use by any person or any entity who is a citizen or resident of or located in any locality, state, country or any other jurisdiction as Evolve Capital may determine in its absolute discretion, where the distribution, publication, availability or use of this report would be contrary to applicable law or would subject Evolve Capital and its connected persons (as defined in the Financial Advisers Act, Chapter 110 of Singapore) to any registration, licensing or other requirements within such jurisdiction.

Evolve Capital has not independently verified all the information set out in this report, although all reasonable care and effort has been taken to ensure that the facts stated herein are accurate, this report might contain certain forward looking statements and forward looking financial information which are based on certain assumptions and involve known and unknown risks, uncertainties and other factors which may cause the actual results or performance of the subject company to be materially different from those expressed herein. Predictions, projections or forecasts of the economy or market trends are not indicative of the future performance of the subject company. The inclusion of such statements and information should not be regarded as a representation, warranty or prediction with respect to the accuracy of the underlying assumptions of the subject company or that the forecast results will or are likely to be achieved.

Evolve Capital and its connected persons may have issued other reports expressing views different from the information in this report and all views expressed in all reports of Evolve Capital and its connected persons are subject to change without notice. Evolve Capital reserves the right to act upon or use the Information at any time, including before its publication herein.

No representation or warranty, expressed or implied, is made and no responsibility is accepted by the company, Evolve Capital, or any of their affiliates, advisers or representatives as to the fairness, accuracy, completeness or adequacy of such information or facts, in this report or any other written or oral information made available to any interested party or its advisers and any liability therefore is hereby expressly disclaimed.

Evolve Capital and its associates, directors, and/or employees may have positions in the securities covered in the report and may also perform or seek to perform other corporate finance and/or capital markets related services for the company whose securities are covered in the report. Evolve Capital and its related companies may from time to time perform advisory services or solicit such advisory services from the entity mentioned in this report ("Other Services"). This report is therefore classified as a non-independent report. However, the research professionals involved in the preparation of this report are independent of those possible or actual business relationships as they have not and will not participate in the solicitation or provision of such business.

As at the date of this report, Evolve Capital does not have proprietary positions or interests in the subject company.

As at the date of this report, none of the analysts who covered the securities in this report have any proprietary position or material interest in the subject companies covered herein.



Evolve Capital Advisory

Equity Research

Thursday, 12 December 2024

ANALYST CERTIFICATION/REGULATION AC

The research analyst(s) of Evolve Capital who produced this report hereby certify that (i) the views expressed in this report accurately reflect his/her personal views about all of the subject corporation(s) and securities in this report; (ii) the report was produced independently by him/her; (iii) he/she does not on behalf of Evolve Capital or any other person carry out Other Services involving any of the subject corporation(s) or securities referred to in this report; and (iv) he/she has not received and will not receive any compensation directly or indirectly related or linked to the recommendations or views expressed in this report or to any sales, trading, dealing or corporate finance advisory services or transaction in respect of the securities in this report. He/she has not and will not receive any compensation directly or indirectly linked to the performance of the securities of the subject corporation(s) from the time of the publication of this report either.